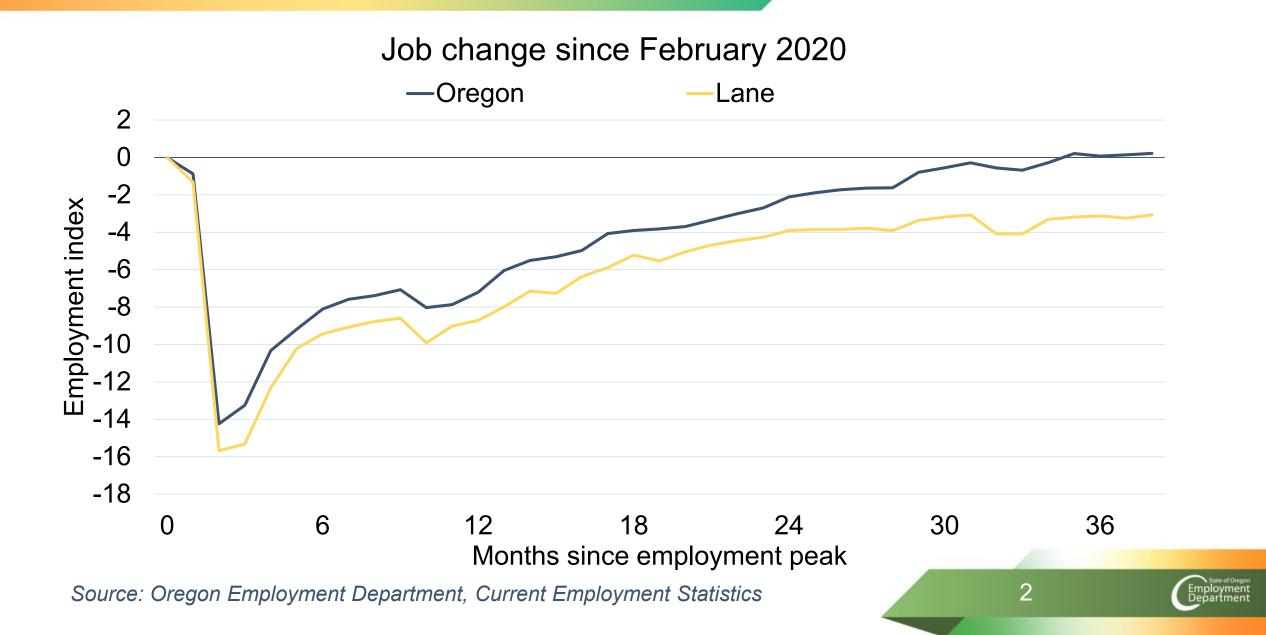
# Lane County Community Collaborative – Economic Update

Henry Fields, Lane and Douglas County Workforce Analyst

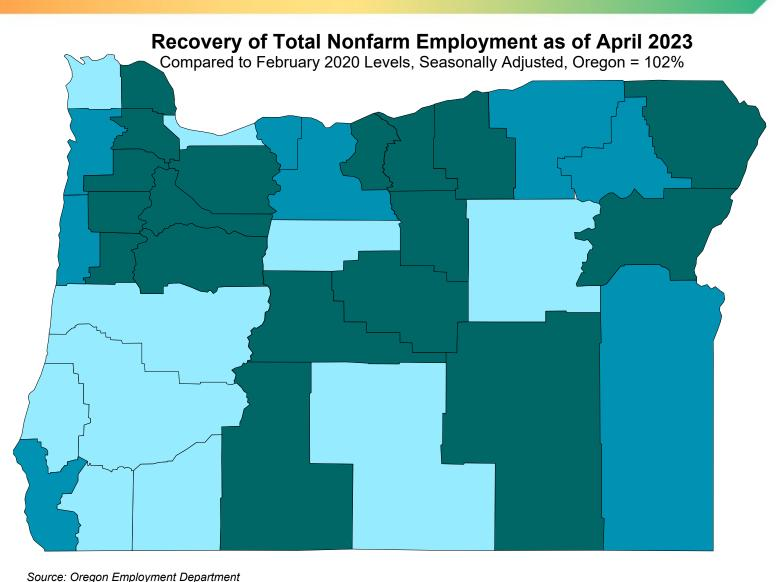
June 14<sup>th</sup>, 2023



### The state has recovered the jobs lost in 2020; Lane, not quite



#### Oregon has more jobs now than before the pandemic recession



Jobs recovery and expansion is widespread across the state:

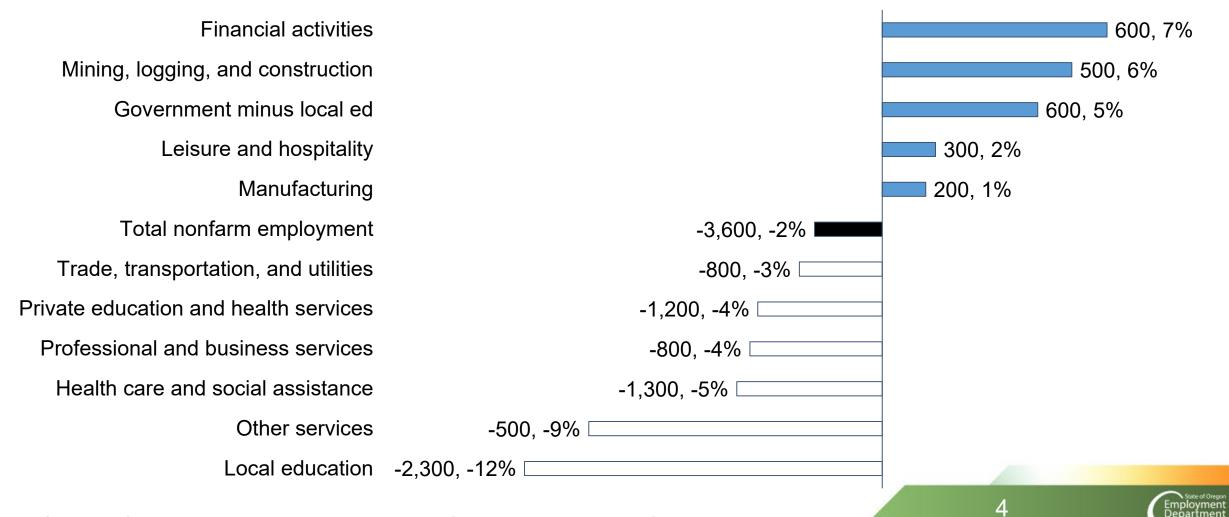
- Twenty-one counties have regained their total pandemic recession job losses.
- Recovery has been a bit slower in Southern Oregon.

More jobs than before recession (100% +)

Near full jobs recovery (90% to 100%) Slower recovery (89% or less)

# Employment recovery is uneven by industry

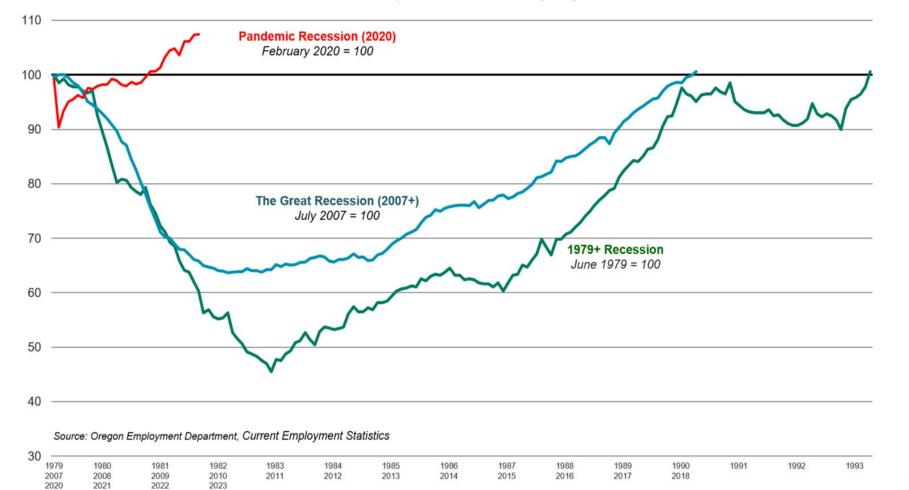
Job Change, February 2020-April 2023 Lane County, Not Seasonally Adjusted



Source: Oregon Employment Department, Current Employment Statistics

# Construction employment was not severely impacted in 2020

Oregon Construction Employment Indices Select time periods, seasonally adjusted



1979 Recession:55% job loss14 years until full recovery

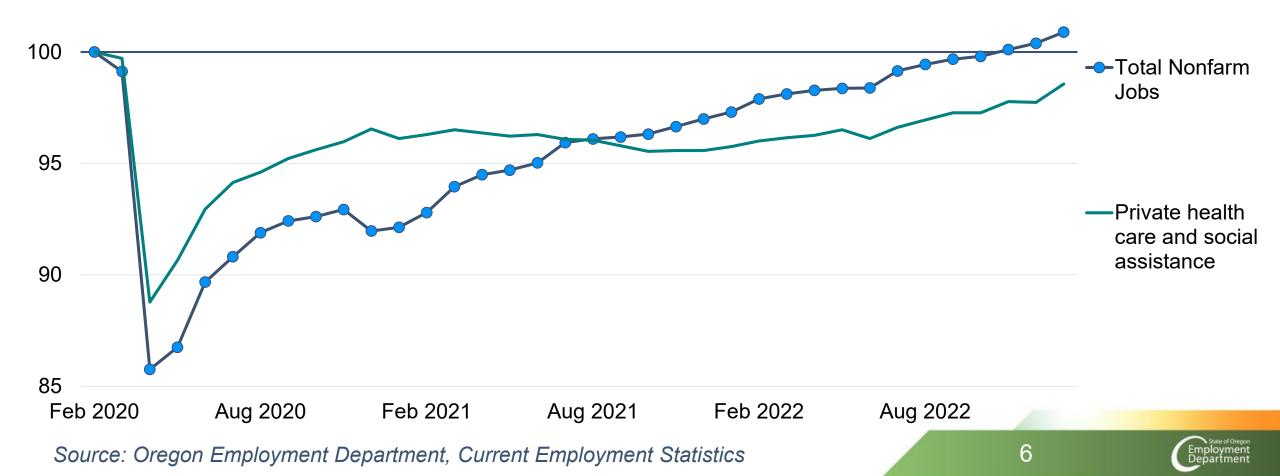
2007 Recession35% job loss11 years until full recovery

2020 Recession 10% job loss <2 years until full recovery

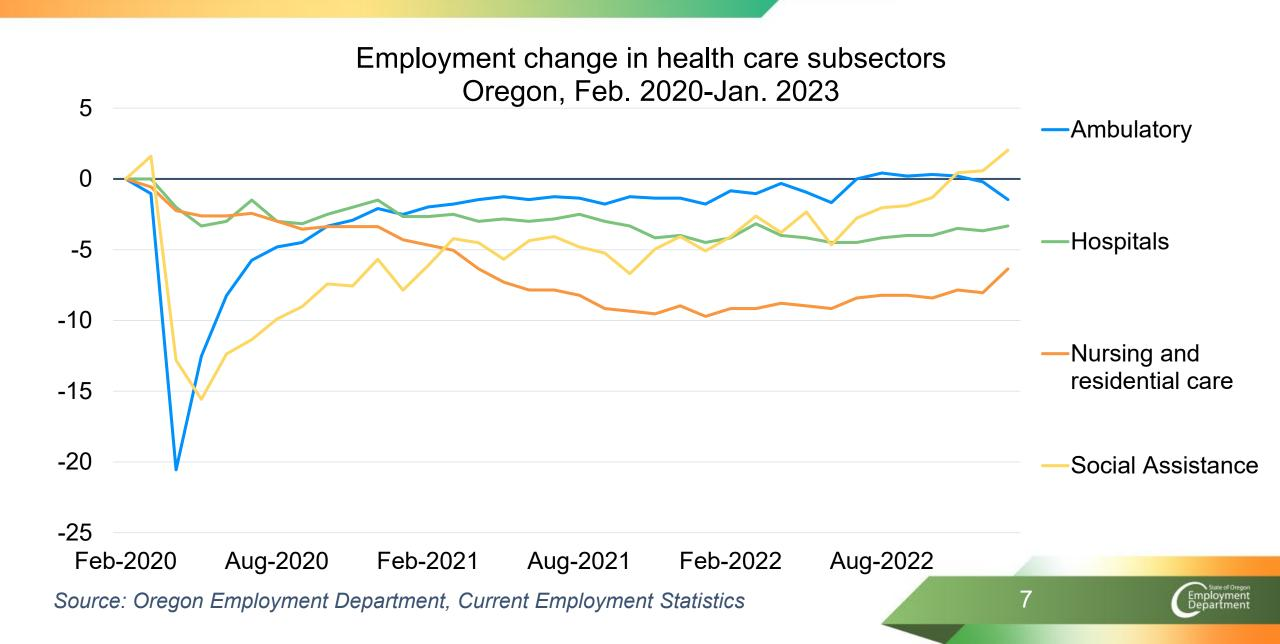
> loyment artment

# Unlike in previous recessions, health care has struggled

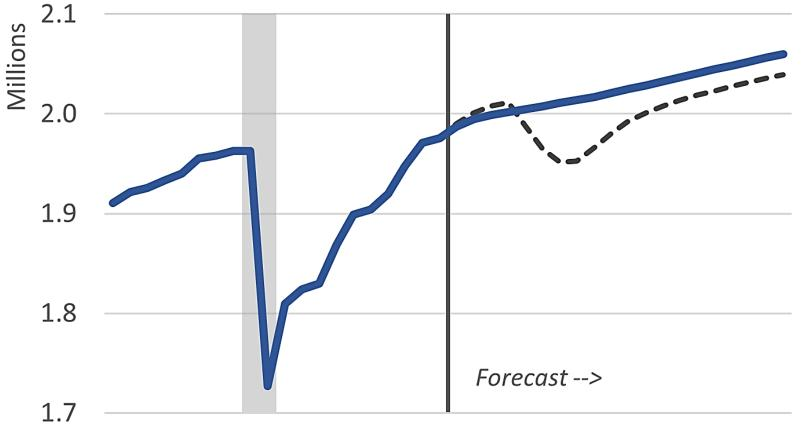




# Health care employment post-2020 diverged by subsector



# Baseline Soft Landing and Boom/Bust Alternative Scenario



2018 2019 2020 2021 2022 2023 2024 2025 2026 2027

#### Source: Oregon Office of Economic Analysis

#### **Bad News**

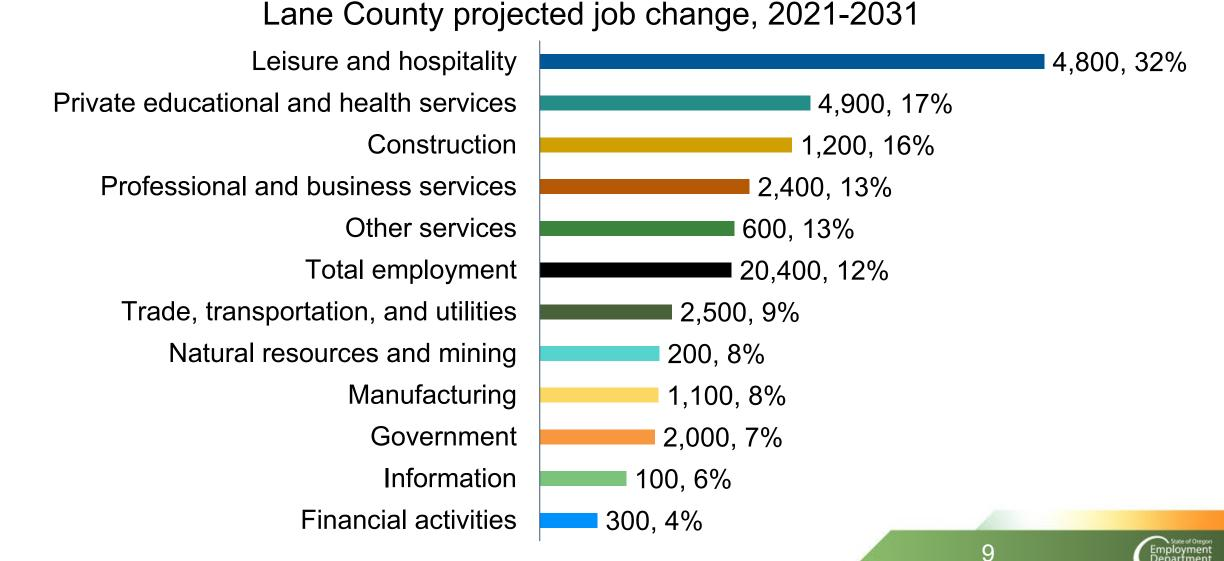
Inflation remains too high, economy suffered a goods recession last year and banking turmoil this year, full force of interest rate increases yet to impact economy

#### Good News

Inflation is slowing some, Fed is looking to pause rate hikes, housing and manufacturing are stabilizing, consumers on solid footing

Alternative Boom/Bust Scenario Moderate sized recession starting in 2024

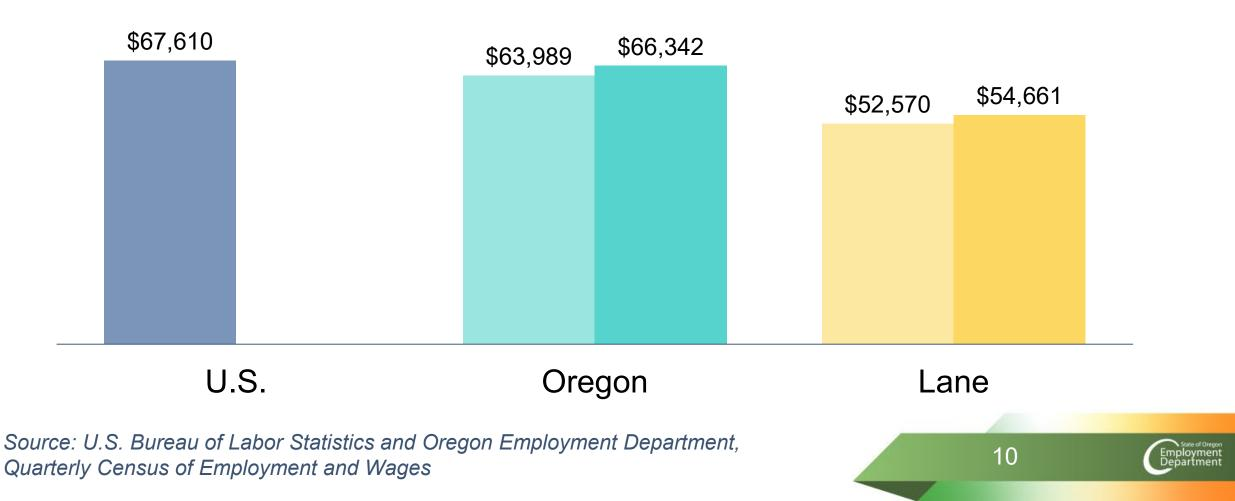
# All major industries are projected to add jobs over 10 years



Source: Oregon Employment Department, 2021-2031 Industry Employment Projections

Average wages are lower in Lane County

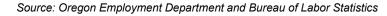
# Annual average wage per worker 2021 2022



### Real average wages for private jobs rose again in recent months.

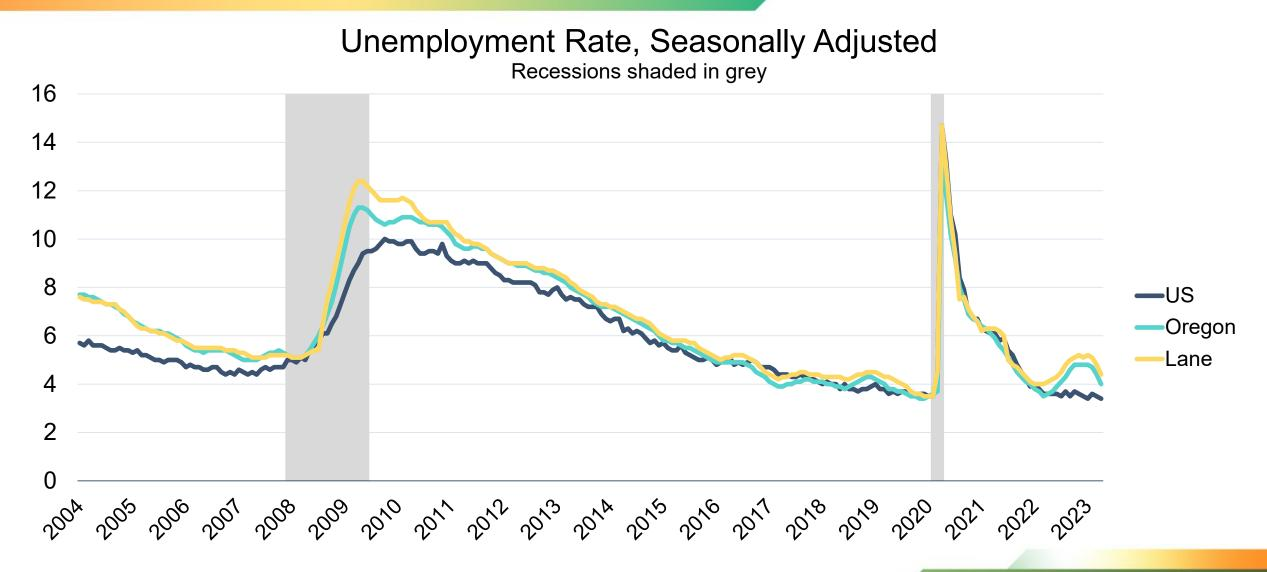
Average Hourly Wages Oregon, 12-Month Moving Average, Adjusted for Inflation







# Unemployment is near historic lows



Source: Oregon Employment Department, Local Area Unemployment Statistics

# 12

Employment Department

# **Oregon Job Vacancies, Winter 2023**

Vacancies	74,902
Average Hourly Wage	\$24.41
Full-time Positions	80%
Permanent Positions	93%
Requiring Education Beyond High School	41%
Requiring Previous Experience	55%
Difficult to Fill	63%
Source: Oregon Employment Department	

Vacancies decreased 13% from the fall and decreased 25% from winter 2022. Employers reported difficulty filling 63% of winter 2023 vacancies.

The average starting wage among this group of vacancies was \$24.41 per hour, an inflation-adjusted increase of 14.6% from winter 2022, but only 0.2% above fall 2022.

A typical job vacancy tends to be for a full-time, permanent position. Two out of five openings required education beyond high school.

Oregon Job Vacancies by Industry, Winter 2023	
Industry	Vacancies
All Industries	74,902
Health care and social assistance	16,451
Manufacturing	9,014
Leisure and hospitality	8,818
Retail trade	7,844
Management, administrative, and waste services	7,038
Construction	5,433
Professional, scientific, and technical services	5,110
Other services	4,984
Wholesale trade	2,861
Financial activities	2,369
Information	1,405
Natural resources and mining	1,381
Transportation, warehousing, and utilities	1,162
Private educational services	1,032

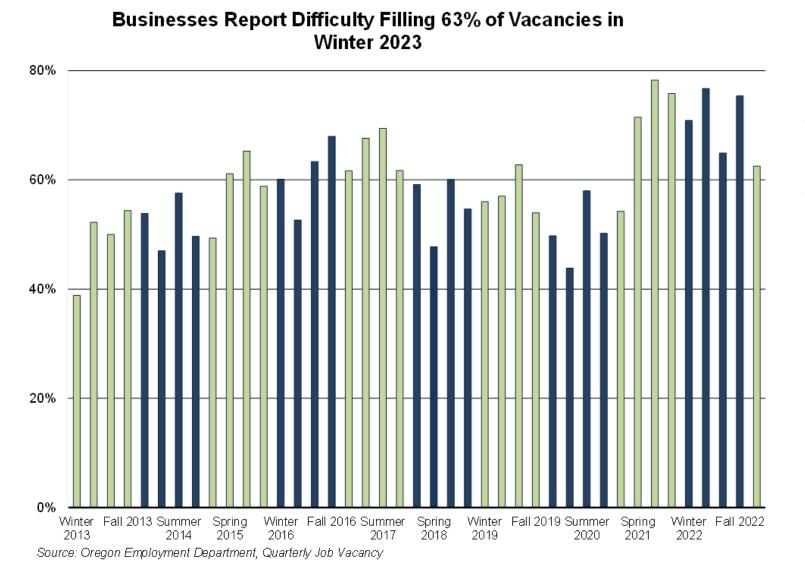
Health care and social assistance had the most vacancies of any industry, with 16,500. Manufacturing vacancies accounted for 9,000. Leisure and hospitality had 8,800 vacancies.

Note: The Oregon Job Vacancy Survey includes only private-sector businesses with two or more employees.

Source: Oregon Employment Department



## Most winter job vacancies (63%) were reported as difficult to fill.



The occupations with the highest number of difficult-to-fill vacancies:

- Registered nurses (2,200)
- Truck drivers (2,000)
- Restaurant cooks (1,800)
- Nursing assistants (1,600)

15

loyment artment

# **Business News Around the County**

- PeaceHealth Palliative Care in Florence will close. Siuslaw News May 19, 2023
- Victorico's, a Mexican restaurant, will open in Eugene. Eugene Foodies May 18, 2023
- Squacho's Bar & Grill will open in Veneta. Eugene Food Carts May 15, 2023
- Uptown Fungus, a psilocybin manufacturing facility, opened in Springfield. The Chronicle May 11, 2023
- **Graffiti Alley**, an auto body parts supplier in **Eugene**, will close. *KEZI May 09, 2023*
- Flock 13, a 107-unit student housing complex, will open in Eugene. The Register-Guard Apr 30, 2023

16

Try searching Biz News at <a href="https://www.qualityinfo.org/biznews">https://www.qualityinfo.org/biznews</a>

Henry Fields Workforce Analyst, Lane and Douglas counties <u>Henry.L.Fields@employ.oregon.gov</u> (541) 359-9178

**Recent Publications and Presentations** 

